Traffic in the Network

Allen and Arkolakis (2020)

"The Welfare Effects of Transportation Infrastructure Improvements" find out more here: https://sites.google.com/site/treballen/research

Thomas Delemotte WG Endogenous Network

December 2020

▲□▶▲□▶▲≡▶▲≡▶ ≡ めぬる

Motivation

• Quantitative Spatial Economics

Tractable quantitative models of economic geography

- Many Locations, General equilibrium and Structural gravity equation
- Allow to conduct counterfactual analysis

(Anderson, Van wincoop, 2003; Arkolakis et al. 2012, Allen, Arkolakis, 2014, Head, Mayer, 2014, Ahlfeldt et al. 2015, Redding, Rossi-H., 2017, Heiblich et al. 2020)

My current project

- How mass-transit shapes local labor markets?
- RER in Paris: large investment in efficient public transport
- Disentangle investment, flows and economic outcomes.. modal shift?

• This paper

The welfare effects of transportation infrastructure

- Transportation infrastructure improvements
- Endogenous traffic congestion
- New approach: path level instead of origin-destination dyads

Summary

How transportation infrastructure investment impacts welfare?

- Economic problem: utility/profit maximization + space
 - Location choice (commuting/trade, housing market)
 - Market failure: agglomeration and dispersion forces

• Routing problem: to travel from *a* to *b* through sequence of paths

- Previously: optimal route (Dijkstra or A* and Fast Marching Method)

▲□▶ ▲□▶ ▲□▶ ▲□▶ ■ ● ●

- New: allow for alternative routes + ripple effect
- New: from routing to traffic

• Feedback loop: commute .. traffic .. congestion .. commuting cost ..

- Define the endogenous traffic gravity
- Endogenous transportation cost: Infrastructure and Congestion.
- Spatial equilibrium with traffic congestion

Empirical results

- Use traffic data (geographic and urban)
- Return of Investment: large and heterogeneous

• **Ingredients** (Urban model) Individual preferences \rightarrow location choice with $\kappa_{i,j}$ the deterministic route cost (least-cost route)

$$u_{i,j}(w) = \max_{C, H_{R_i}, (i,j)} \left(\frac{C}{\beta}\right)^{\beta} \left(\frac{H_{R_i}}{1-\beta}\right)^{1-\beta} \frac{u_i}{\kappa_{i,j}} \nu_{i,j}(\omega)$$

Implies the following indirect utility: $v_{i,j}(w) = \frac{u_i w_j}{\kappa_{i,j} q_{R_j}^{1-\beta}} \nu_{i,j}(\omega)$ and idiosyncratic

preference (discrete choice model): $\nu_{i,j}(\omega)$ drawn from a Frechet $G(\nu) = e^{\nu^{-\epsilon}}$, with shape $\epsilon > 1$. Flows, sum over ω (see Eaton, Kortum, 2002; eq. 13 in A.A.2019)

$$\pi_{i,j} = \frac{L_{i,j}}{\overline{L}} = \frac{(u_i w_j)^{\epsilon} (\kappa_{i,j} q_{R_i}^{1-\beta})^{-\epsilon}}{\sum_{k,l} (u_k w_l)^{\epsilon} (\kappa_{k,l} q_{R_k}^{1-\beta})^{-\epsilon}}$$
(1)

• Spatial distribution of economic activities see for instance Tsivanidis, 2020

$$R_i = \sum_{l} \overline{L} \pi_{i,l} = g \ (u_i q_{R_i}^{\beta-1})^{\epsilon} \ \Pi_i \ \text{ and } \ L_j = \sum_{l} \overline{L} \pi_{l,j} = g \ w_j^{\epsilon} \ \Phi_j$$
(2)

Commuting market access of residents $\Pi_i = \sum_l (\frac{w_l}{\kappa_{l,i}})^{\epsilon}$ and firms $\Phi_j = \sum_l (\frac{u_l}{\kappa_{l,j}})^{\epsilon}$

⇒ Deterministic route cost, origin-destination level!

• **Ingredients** (Urban model) Individual preferences \rightarrow location choice with $\kappa_{i,j}$ the deterministic route cost (least-cost route)

$$u_{i,j}(w) = \max_{C, H_{R_i}, (i,j)} \left(\frac{C}{\beta}\right)^{\beta} \left(\frac{H_{R_i}}{1-\beta}\right)^{1-\beta} \frac{u_i}{\kappa_{i,j}} \nu_{i,j}(\omega)$$

Implies the following indirect utility: $v_{i,j}(w) = \frac{u_i w_j}{\kappa_{i,j} q_{R_j}^{1-\beta}} \nu_{i,j}(\omega)$ and idiosyncratic

preference (discrete choice model): $\nu_{i,j}(\omega)$ drawn from a Frechet $G(\nu) = e^{\nu^{-\epsilon}}$, with shape $\epsilon > 1$. Flows, sum over ω (see Eaton, Kortum, 2002; eq. 13 in A.A.2019)

$$\pi_{i,j} = \frac{L_{i,j}}{\overline{L}} = \frac{(u_i w_j)^{\epsilon} (\kappa_{i,j} q_{R_i}^{1-\beta})^{-\epsilon}}{\sum_{k,l} (u_k w_l)^{\epsilon} (\kappa_{k,l} q_{R_k}^{1-\beta})^{-\epsilon}}$$
(1)

• Spatial distribution of economic activities see for instance Tsivanidis, 2020

$$R_i = \sum_l \overline{L} \pi_{i,l} = g \ (u_i q_{R_i}^{\beta-1})^{\epsilon} \ \Pi_i \ \text{ and } \ L_j = \sum_l \overline{L} \pi_{l,j} = g \ w_j^{\epsilon} \ \Phi_j$$
(2)

Commuting market access of residents $\Pi_i = \sum_l (\frac{w_l}{\kappa_{l,l}})^{\epsilon}$ and firms $\Phi_j = \sum_l (\frac{u_l}{\kappa_{l,j}})^{\epsilon}$

⇒ Deterministic route cost, origin-destination level!

◆□▶ ◆□▶ ◆ □▶ ◆ □▶ ● □ ● ● ● ●

• **Ingredients** (Urban model) Individual preferences \rightarrow location choice with $\kappa_{i,j}$ the deterministic route cost (least-cost route)

$$u_{i,j}(w) = \max_{C, H_{R_i}, (i,j)} \left(\frac{C}{\beta}\right)^{\beta} \left(\frac{H_{R_i}}{1-\beta}\right)^{1-\beta} \frac{u_i}{\kappa_{i,j}} \nu_{i,j}(\omega)$$

Implies the following indirect utility: $v_{i,j}(w) = \frac{u_i w_j}{\kappa_{i,j} q_{R_j}^{1-\beta}} \nu_{i,j}(\omega)$ and idiosyncratic

preference (discrete choice model): $\nu_{i,j}(\omega)$ drawn from a Frechet $G(\nu) = e^{\nu^{-\epsilon}}$, with shape $\epsilon > 1$. Flows, sum over ω (see Eaton, Kortum, 2002; eq. 13 in A.A.2019)

$$\pi_{i,j} = \frac{L_{i,j}}{\overline{L}} = \frac{(u_i w_j)^{\epsilon} (\kappa_{i,j} q_{R_i}^{1-\beta})^{-\epsilon}}{\sum_{k,l} (u_k w_l)^{\epsilon} (\kappa_{k,l} q_{R_k}^{1-\beta})^{-\epsilon}}$$
(1)

• Spatial distribution of economic activities see for instance Tsivanidis, 2020

$$R_i = \sum_{l} \overline{L} \pi_{i,l} = g \ (u_i q_{R_i}^{\beta-1})^{\epsilon} \ \Pi_i \ \text{ and } \ L_j = \sum_{l} \overline{L} \pi_{l,j} = g \ w_j^{\epsilon} \ \Phi_j$$
(2)

Commuting market access of residents $\prod_i = \sum_l (\frac{w_l}{\kappa_{l,i}})^{\epsilon}$ and firms $\Phi_j = \sum_l (\frac{u_l}{\kappa_{l,j}})^{\epsilon}$

⇒ Deterministic route cost, origin-destination level!

◆□▶ ◆□▶ ◆ □▶ ◆ □▶ ● □ ● ● ● ●

 Ingredients (Urban model) Individual preferences → location choice with κ_{i,j} the deterministic route cost (least-cost route)

$$u_{i,j}(w) = \max_{C, H_{R_i}, (i,j)} \left(\frac{C}{\beta}\right)^{\beta} \left(\frac{H_{R_i}}{1-\beta}\right)^{1-\beta} \frac{u_i}{\kappa_{i,j}} \nu_{i,j}(\omega)$$

Implies the following indirect utility: $v_{i,j}(w) = \frac{u_i w_j}{\kappa_{i,j} q_{R_j}^{1-\beta}} \nu_{i,j}(\omega)$ and idiosyncratic

preference (discrete choice model): $\nu_{i,j}(\omega)$ drawn from a Frechet $G(\nu) = e^{\nu^{-\epsilon}}$, with shape $\epsilon > 1$. Flows, sum over ω (see Eaton, Kortum, 2002; eq. 13 in A.A.2019)

$$\pi_{i,j} = \frac{L_{i,j}}{\overline{L}} = \frac{(u_i w_j)^{\epsilon} (\kappa_{i,j} q_{R_i}^{1-\beta})^{-\epsilon}}{\sum_{k,l} (u_k w_l)^{\epsilon} (\kappa_{k,l} q_{R_k}^{1-\beta})^{-\epsilon}}$$
(1)

Spatial distribution of economic activities

see for instance Tsivanidis, 2020

$$R_i = \sum_{l} \overline{L} \pi_{i,l} = g \ (u_i q_{R_i}^{\beta-1})^{\epsilon} \ \Pi_i \ \text{and} \ L_j = \sum_{l} \overline{L} \pi_{l,j} = g \ w_j^{\epsilon} \ \Phi_j$$
(2)

Commuting market access of residents $\Pi_i = \sum_l (\frac{w_l}{\kappa_{i,l}})^{\epsilon}$ and firms $\Phi_j = \sum_l (\frac{u_l}{\kappa_{l,j}})^{\epsilon}$

⇒ Deterministic route cost, origin-destination level!

・
 ・
 ・
 ・
 ・
 ・
 ・
 ・
 ・
 ・
 ・
 ・
 ・
 ・
 ・
 ・
 ・
 ・
 ・
 ・
 ・
 ・
 ・
 ・
 ・
 ・
 ・
 ・
 ・
 ・
 ・
 ・
 ・
 ・
 ・
 ・
 ・
 ・
 ・
 ・
 ・
 ・
 ・
 ・
 ・
 ・
 ・
 ・
 ・
 ・
 ・
 ・
 ・
 ・
 ・
 ・
 ・
 ・
 ・
 ・
 ・
 ・
 ・
 ・
 ・
 ・
 ・
 ・
 ・
 ・
 ・
 ・
 ・
 ・
 ・
 ・
 ・
 ・
 ・
 ・
 ・
 ・
 ・
 ・
 ・
 ・
 ・
 ・
 ・
 ・
 ・
 ・
 ・
 ・
 ・
 ・
 ・
 ・
 ・
 ・
 ・
 ・
 ・
 ・
 ・
 ・
 ・
 ・
 ・
 ・
 ・
 ・
 ・
 ・
 ・
 ・
 ・
 ・
 ・
 ・
 ・
 ・
 ・
 ・
 ・
 ・
 ・
 ・
 ・
 ・
 ・
 ・
 ・
 ・
 ・
 ・

 Ingredients (Urban model) Individual preferences → location choice with κ_{i,j} the deterministic route cost (least-cost route)

$$u_{i,j}(w) = \max_{C, H_{R_i}, (i,j)} \left(\frac{C}{\beta}\right)^{\beta} \left(\frac{H_{R_i}}{1-\beta}\right)^{1-\beta} \frac{u_i}{\kappa_{i,j}} \nu_{i,j}(\omega)$$

Implies the following indirect utility: $v_{i,j}(w) = \frac{u_i w_j}{\kappa_{i,j} q_{R_j}^{1-\beta}} \nu_{i,j}(\omega)$ and idiosyncratic

preference (discrete choice model): $\nu_{i,j}(\omega)$ drawn from a Frechet $G(\nu) = e^{\nu^{-\epsilon}}$, with shape $\epsilon > 1$. Flows, sum over ω (see Eaton, Kortum, 2002; eq. 13 in A.A.2019)

$$\pi_{i,j} = \frac{L_{i,j}}{\overline{L}} = \frac{(u_i w_j)^{\epsilon} (\kappa_{i,j} q_{R_i}^{1-\beta})^{-\epsilon}}{\sum_{k,l} (u_k w_l)^{\epsilon} (\kappa_{k,l} q_{R_k}^{1-\beta})^{-\epsilon}}$$
(1)

Spatial distribution of economic activities

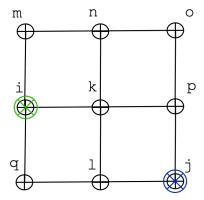
see for instance Tsivanidis, 2020

$$R_i = \sum_{l} \overline{L} \pi_{i,l} = g \ (u_i q_{R_i}^{\beta-1})^{\epsilon} \ \Pi_i \ \text{and} \ L_j = \sum_{l} \overline{L} \pi_{l,j} = g \ w_j^{\epsilon} \ \Phi_j$$
(2)

Commuting market access of residents $\Pi_i = \sum_l (\frac{w_l}{\kappa_{i,j}})^{\epsilon}$ and firms $\Phi_j = \sum_l (\frac{u_l}{\kappa_{l,j}})^{\epsilon}$

⇒ Deterministic route cost, origin-destination level!

・ロト・四ト・モート ヨー うへの



◆□▶ ◆□▶ ◆三▶ ◆三▶ ○三 の々で

Route decomposition: the network is composed of paths (edges). To go from *i* to *j* a commuter (or a trader) ω choose a route r(ω): a sequence of path {p_{r0=i,r1}, ..., p_{rK-1,rK=j}} (K the route degree). Individual commuting cost for ω is

$$\tau_{i,j}^{r(\omega)} = \prod_{l=0}^{K(r(\omega))} t_{P_{r_l}(\omega), r_{l+1}(\omega)}$$

decomposes route cost into the sum of path cost $(t_{p_{k,l}})$ allowing for alternatives

• **Gravity equation with alternative routes** get the gravity equation with endogenous commuting/trade cost

$$\mathsf{v}_{i,j}(\mathsf{w}) = \frac{u_i \mathsf{w}_j}{\prod_{l=0}^{K-1} t_{\mathsf{P}_{r_l}(\omega), r_{l+1}(\omega)}} \nu_{i,j,r}^{\omega} \quad \Rightarrow \quad \pi_{i,j} = \frac{L_{i,j}}{L} = \frac{(u_i \mathsf{w}_j)^\epsilon (\tau_{i,j})^{-\epsilon}}{\sum_{k,l} (u_k \mathsf{w}_l)^\epsilon (\tau_{k,l})^{-\epsilon}}$$
(2)

where the expected commuting cost (eq. 4 in A.A.2019) is

$$\tau_{i,j} \equiv \left(\sum_{r \in \mathcal{R}_{i,j}} \left(\tau_{i,j}^{r}\right)^{-\epsilon}\right)^{-\frac{1}{\epsilon}} = \left(\sum_{r \in \mathcal{R}_{i,j}} \left(\prod_{l=0}^{\kappa(r)} t_{\mathcal{P}_{l,r_{l+1}}}\right)^{-\epsilon}\right)^{-\frac{1}{\epsilon}}$$
(4)

 \Rightarrow How to determine τ ?

▲□▶ ▲□▶ ▲三▶ ▲三▶ 三三 のへで

Route decomposition: the network is composed of paths (edges). To go from *i* to *j* a commuter (or a trader) ω choose a route r(ω): a sequence of path {p_{r0=i,r1}, ..., p_{rK-1,rK=j}} (K the route degree). Individual commuting cost for ω is

$$\tau_{i,j}^{r(\omega)} = \prod_{l=0}^{K(r(\omega))} t_{P_{r_l}(\omega), r_{l+1}(\omega)}$$

decomposes route cost into the sum of path cost $(t_{p_{k,l}})$ allowing for alternatives

Gravity equation with alternative routes

get the gravity equation with endogenous commuting/trade cost

$$v_{i,j}(w) = \frac{u_i w_j}{\prod_{l=0}^{K-1} t_{p_{r_l}(\omega), r_{l+1}(\omega)}} \nu_{i,j,r}^{\omega} \quad \Rightarrow \quad \pi_{i,j} = \frac{L_{i,j}}{L} = \frac{(u_i w_j)^{\epsilon} (\tau_{i,j})^{-\epsilon}}{\sum_{k,l} (u_k w_l)^{\epsilon} (\tau_{k,l})^{-\epsilon}}$$
(3)

where the expected commuting cost (eq. 4 in A.A.2019) is

$$\tau_{i,j} \equiv \left(\sum_{r \in \mathcal{R}_{i,j}} \left(\tau_{i,j}^{r}\right)^{-\epsilon}\right)^{-\frac{1}{\epsilon}} = \left(\sum_{r \in \mathcal{R}_{i,j}} \left(\prod_{l=0}^{\kappa(r)} t_{p_{r_l}, r_{l+1}}\right)^{-\epsilon}\right)^{-\frac{1}{\epsilon}}$$
(4)

 \Rightarrow How to determine τ ?

▲□▶ ▲□▶ ▲ 三▶ ▲ 三▶ - 三 - のへで

Route decomposition: the network is composed of paths (edges). To go from *i* to *j* a commuter (or a trader) ω choose a route r(ω): a sequence of path {p_{r0=i,r1}, ..., p_{rK-1,rK=j}} (K the route degree). Individual commuting cost for ω is

$$\tau_{i,j}^{r(\omega)} = \prod_{l=0}^{K(r(\omega))} t_{P_{r_l}(\omega), r_{l+1}(\omega)}$$

decomposes route cost into the sum of path cost $(t_{p_{k,l}})$ allowing for alternatives

Gravity equation with alternative routes

get the gravity equation with endogenous commuting/trade cost

$$v_{i,j}(w) = \frac{u_i w_j}{\prod_{l=0}^{K-1} t_{p_{r_l}(\omega), r_{l+1}(\omega)}} \nu_{i,j,r}^{\omega} \quad \Rightarrow \quad \pi_{i,j} = \frac{L_{i,j}}{L} = \frac{(u_i w_j)^{\epsilon} (\tau_{i,j})^{-\epsilon}}{\sum_{k,l} (u_k w_l)^{\epsilon} (\tau_{k,l})^{-\epsilon}}$$
(3)

where the expected commuting cost (eq. 4 in A.A.2019) is

$$\tau_{i,j} \equiv \left(\sum_{r \in \mathcal{R}_{i,j}} \left(\tau_{i,j}^{r}\right)^{-\epsilon}\right)^{-\frac{1}{\epsilon}} = \left(\sum_{r \in \mathcal{R}_{i,j}} \left(\prod_{l=0}^{\kappa(r)} t_{p_{r_l}, r_{l+1}}\right)^{-\epsilon}\right)^{-\frac{1}{\epsilon}}$$
(4)

 \Rightarrow How to determine τ ?

▲□▶ ▲□▶ ▲□▶ ▲□▶ ▲□▶ ▲□ ● ▲ ●

The adjacency matrix approach

• Network topography: the weighted adjacency matrix

$$\mathsf{A} = [\mathbf{a}_{i,j} \equiv t_{i,j}^{-\epsilon}]$$

paths are absent: $a_{i,j} = 0$; cost-less: $a_{i,j} = 1$ (teleport.); or costly: $0 < a_{i,j} < 1$

■ Route cost: Total alternative route cost by path degree → fix the number of nodes and sum the cost of alternative routes

 $\begin{aligned} \forall r \in \mathcal{R}_{i,j} | \mathcal{K}(r) &= 0: & \tau_{i,j}^0 = A_{i,i}^0 = 1 \text{ or } = A_{i,j}^0 = 0 \\ \forall r \in \mathcal{R}_{i,j} | \mathcal{K}(r) &= 1: & \tau_{i,j}^1 = A_{i,j}^1 = a_{i,j} \\ \forall r \in \mathcal{R}_{i,j} | \mathcal{K}(r) &= 2: & \tau_{i,j}^2 = A_{i,j}^2 = \sum_{k=1}^N a_{i,k} a_{k,j} \\ & : & : \\ \forall r \in \mathcal{R}_{i,j} | \mathcal{K}(r) = \mathcal{K}: & \tau_{i,j}^K = A_{i,j}^K = \sum_{k_1=1}^N \sum_{k_2=1}^N \dots \sum_{k_{K-1}=1}^N a_{i,k_1} a_{k_1,k_2} \dots a_{k_{K-1},j} \end{aligned}$

Path integral formulation of aggregated route cost

$$\tau_{i,j} = \left(\sum_{r \in \mathcal{R}_{i,j}} \left(\tau_{i,j}^r\right)^{-\epsilon}\right)^{-\frac{1}{\epsilon}} \quad \Rightarrow \quad \tau_{i,j} = \left(\sum_{K=0}^{\infty} A_{i,j}^K\right)^{-\frac{1}{\epsilon}}$$

i any possible path is accounted for (without weight)

ii constant elasticity of substitution correspond to idiosyncratic pref. heterogeneity

The adjacency matrix approach

• Network topography: the weighted adjacency matrix

$$\mathsf{A} = [\mathsf{a}_{i,j} \equiv t_{i,j}^{-\epsilon}]$$

paths are absent: $a_{i,j} = 0$; cost-less: $a_{i,j} = 1$ (teleport.); or costly: $0 < a_{i,j} < 1$

Route cost: Total alternative route cost by path degree
 → fix the number of nodes and sum the cost of alternative routes

$$\begin{aligned} \forall r \in \mathcal{R}_{i,j} | \mathcal{K}(r) &= 0: & \tau_{i,j}^{0} = A_{i,i}^{0} = 1 \text{ or } = A_{i,j}^{0} = 0 \\ \forall r \in \mathcal{R}_{i,j} | \mathcal{K}(r) &= 1: & \tau_{i,j}^{1} = A_{i,j}^{1} = a_{i,j} \\ \forall r \in \mathcal{R}_{i,j} | \mathcal{K}(r) &= 2: & \tau_{i,j}^{2} = A_{i,j}^{2} = \sum_{k=1}^{N} a_{i,k} a_{k,j} \\ & \vdots & \vdots \\ \forall r \in \mathcal{R}_{i,j} | \mathcal{K}(r) &= \mathcal{K}: & \tau_{i,j}^{\mathcal{K}} = A_{i,j}^{\mathcal{K}} = \sum_{k_{1}=1}^{N} \sum_{k_{2}=1}^{N} \dots \sum_{k_{K-1}=1}^{N} a_{i,k_{1}} a_{k_{1},k_{2}} \dots a_{k_{K-1},j} \end{aligned}$$

Path integral formulation of aggregated route cost

$$\tau_{i,j} = \left(\sum_{r \in \mathcal{R}_{i,j}} \left(\tau_{i,j}^r\right)^{-\epsilon}\right)^{-\frac{1}{\epsilon}} \quad \Rightarrow \quad \tau_{i,j} = \left(\sum_{K=0}^{\infty} A_{i,j}^K\right)^{-\frac{1}{\epsilon}}$$

i any possible path is accounted for (without weight)

ii constant elasticity of substitution correspond to idiosyncratic pref. heterogeneity

The adjacency matrix approach

• Network topography: the weighted adjacency matrix

$$\mathsf{A} = [\mathsf{a}_{i,j} \equiv t_{i,j}^{-\epsilon}]$$

paths are absent: $a_{i,j} = 0$; cost-less: $a_{i,j} = 1$ (teleport.); or costly: $0 < a_{i,j} < 1$

Route cost: Total alternative route cost by path degree
 → fix the number of nodes and sum the cost of alternative routes

$$\begin{aligned} \forall r \in \mathcal{R}_{i,j} | \mathcal{K}(r) &= 0: & \tau_{i,j}^{0} = A_{i,i}^{0} = 1 \text{ or } = A_{i,j}^{0} = 0 \\ \forall r \in \mathcal{R}_{i,j} | \mathcal{K}(r) &= 1: & \tau_{i,j}^{1} = A_{i,j}^{1} = a_{i,j} \\ \forall r \in \mathcal{R}_{i,j} | \mathcal{K}(r) &= 2: & \tau_{i,j}^{2} = A_{i,j}^{2} = \sum_{k=1}^{N} a_{i,k} a_{k,j} \\ & \vdots & \vdots \\ \forall r \in \mathcal{R}_{i,j} | \mathcal{K}(r) &= \mathcal{K}: & \tau_{i,j}^{\mathcal{K}} = A_{i,j}^{\mathcal{K}} = \sum_{k_{1}=1}^{N} \sum_{k_{2}=1}^{N} \dots \sum_{k_{K-1}=1}^{N} a_{i,k_{1}} a_{k_{1},k_{2}} \dots a_{k_{K-1},j} \end{aligned}$$

Path integral formulation of aggregated route cost

$$\tau_{i,j} = \left(\sum_{r \in \mathcal{R}_{i,j}} \left(\tau_{i,j}^{r}\right)^{-\epsilon}\right)^{-\frac{1}{\epsilon}} \quad \Rightarrow \quad \tau_{i,j} = \left(\sum_{K=0}^{\infty} A_{i,j}^{K}\right)^{-\frac{1}{\epsilon}}$$

i any possible path is accounted for (without weight)
 ii constant elasticity of substitution correspond to idiosyncratic pref. heterogeneity

• Leontief inverse to solve the infinit sum of power matrix (see Bell, 1995)

$$A^{0} = \sum_{K=0}^{\infty} A^{K} - \sum_{K=1}^{\infty} A^{K} = I_{N}$$
$$\Rightarrow \qquad (I_{N} - A) \sum_{K=0}^{\infty} A^{K} = I_{N}$$

 $\text{if A is sparse: } \rho(\mathsf{A}) = \max\{|\lambda_1|,..,|\lambda_N|\} < 1 \Leftrightarrow \lim_{K \to \infty} A^K = 0 \\$

$$\sum_{K=0}^{\infty} \mathsf{A}^{K} = (\mathsf{I} - \mathsf{A})^{-1} \equiv \mathsf{B} = [b_{i,j}]$$

allows to get an analytical formulation of route cost with all alternatives

$$\tau_{i,j} = b_{i,j}^{-1/\epsilon} \tag{5}$$

・
 ・
 ・
 ・
 ・
 ・
 ・
 ・
 ・
 ・
 ・
 ・
 ・
 ・
 ・
 ・
 ・
 ・
 ・
 ・
 ・
 ・
 ・
 ・
 ・
 ・
 ・
 ・
 ・
 ・
 ・
 ・
 ・
 ・
 ・
 ・
 ・
 ・
 ・
 ・
 ・
 ・
 ・
 ・
 ・
 ・
 ・
 ・
 ・
 ・
 ・
 ・
 ・
 ・
 ・
 ・
 ・
 ・
 ・
 ・
 ・
 ・
 ・
 ・
 ・
 ・
 ・
 ・
 ・
 ・
 ・
 ・
 ・
 ・
 ・
 ・
 ・
 ・
 ・
 ・
 ・
 ・
 ・
 ・
 ・
 ・
 ・
 ・
 ・
 ・
 ・
 ・
 ・
 ・
 ・
 ・
 ・
 ・
 ・
 ・
 ・
 ・
 ・
 ・
 ・
 ・
 ・
 ・
 ・
 ・
 ・
 ・
 ・
 ・
 ・
 ・
 ・
 ・
 ・
 ・
 ・
 ・
 ・
 ・
 ・
 ・
 ・
 ・
 ・
 ・
 ・
 ・
 ・
 ・
 ・
 ・

mapping from path cost $(t_{k,l})$ to commuting costs $(\tau_{l,j})$.

- + we can adjust previous gravity equation with a generalized integral path formulation for route cost
- ightarrow but we would prefer **endogenous** route cost, accounting for
 - i Infrastructure [exogenous quality]
 - ii Congestion [endogenous spillovers]

• Leontief inverse to solve the infinit sum of power matrix (see Bell, 1995)

$$A^{0} = \sum_{K=0}^{\infty} A^{K} - \sum_{K=1}^{\infty} A^{K} = I_{N}$$
$$\Rightarrow \qquad (I_{N} - A) \sum_{K=0}^{\infty} A^{K} = I_{N}$$

$$\sum_{K=0}^{\infty} \mathsf{A}^{K} = (\mathsf{I} - \mathsf{A})^{-1} \equiv \mathsf{B} = [b_{i,j}]$$

allows to get an analytical formulation of route cost with all alternatives

$$\tau_{i,j} = b_{i,j}^{-1/\epsilon} \tag{5}$$

・
 ・
 ・
 ・
 ・
 ・
 ・
 ・
 ・
 ・
 ・
 ・
 ・
 ・
 ・
 ・
 ・
 ・
 ・
 ・
 ・
 ・
 ・
 ・
 ・
 ・
 ・
 ・
 ・
 ・
 ・
 ・
 ・
 ・
 ・
 ・
 ・
 ・
 ・
 ・
 ・
 ・
 ・
 ・
 ・
 ・
 ・
 ・
 ・
 ・
 ・
 ・
 ・
 ・
 ・
 ・
 ・
 ・
 ・
 ・
 ・
 ・
 ・
 ・
 ・
 ・
 ・
 ・
 ・
 ・
 ・
 ・
 ・
 ・
 ・
 ・
 ・
 ・
 ・
 ・
 ・
 ・
 ・
 ・
 ・
 ・
 ・
 ・
 ・
 ・
 ・
 ・
 ・
 ・
 ・
 ・
 ・
 ・
 ・
 ・
 ・
 ・
 ・
 ・
 ・
 ・
 ・
 ・
 ・
 ・
 ・
 ・
 ・
 ・
 ・
 ・
 ・
 ・
 ・
 ・
 ・
 ・
 ・
 ・
 ・
 ・
 ・
 ・
 ・
 ・
 ・
 ・
 ・
 ・
 ・
 ・

mapping from path cost $(t_{k,l})$ to commuting costs $(\tau_{l,j})$.

- + we can adjust previous gravity equation with a generalized integral path formulation for route cost
- ightarrow but we would prefer endogenous route cost, accounting for
 - i Infrastructure [exogenous quality]
 - ii Congestion [endogenous spillovers]

• Leontief inverse to solve the infinit sum of power matrix (see Bell, 1995)

$$A^{0} = \sum_{K=0}^{\infty} A^{K} - \sum_{K=1}^{\infty} A^{K} = I_{N}$$
$$\Rightarrow \qquad (I_{N} - A) \sum_{K=0}^{\infty} A^{K} = I_{N}$$

$$\sum_{K=0}^{\infty} \mathsf{A}^{K} = (\mathsf{I} - \mathsf{A})^{-1} \equiv \mathsf{B} = [b_{i,j}]$$

allows to get an analytical formulation of route cost with all alternatives

$$\tau_{i,j} = b_{i,j}^{-1/\epsilon} \tag{5}$$

・
 ・
 ・
 ・
 ・
 ・
 ・
 ・
 ・
 ・
 ・
 ・
 ・
 ・
 ・
 ・
 ・
 ・
 ・
 ・
 ・
 ・
 ・
 ・
 ・
 ・
 ・
 ・
 ・
 ・
 ・
 ・
 ・
 ・
 ・
 ・
 ・
 ・
 ・
 ・
 ・
 ・
 ・
 ・
 ・
 ・
 ・
 ・
 ・
 ・
 ・
 ・
 ・
 ・
 ・
 ・
 ・
 ・
 ・
 ・
 ・
 ・
 ・
 ・
 ・
 ・
 ・
 ・
 ・
 ・
 ・
 ・
 ・
 ・
 ・
 ・
 ・
 ・
 ・
 ・
 ・
 ・
 ・
 ・
 ・
 ・
 ・
 ・
 ・
 ・
 ・
 ・
 ・
 ・
 ・
 ・
 ・
 ・
 ・
 ・
 ・
 ・
 ・
 ・
 ・
 ・
 ・
 ・
 ・
 ・
 ・
 ・
 ・
 ・
 ・
 ・
 ・
 ・
 ・
 ・
 ・
 ・
 ・
 ・
 ・
 ・
 ・
 ・
 ・
 ・
 ・
 ・
 ・
 ・
 ・
 ・

mapping from path cost $(t_{k,l})$ to commuting costs $(\tau_{i,j})$.

- + we can adjust previous gravity equation with a generalized integral path formulation for route cost
- ightarrow but we would prefer **endogenous** route cost, accounting for
 - i Infrastructure [exogenous quality]
 - ii Congestion [endogenous spillovers]

• Leontief inverse to solve the infinit sum of power matrix (see Bell, 1995)

$$A^{0} = \sum_{K=0}^{\infty} A^{K} - \sum_{K=1}^{\infty} A^{K} = I_{N}$$
$$\Rightarrow \qquad (I_{N} - A) \sum_{K=0}^{\infty} A^{K} = I_{N}$$

$$\sum_{K=0}^{\infty} \mathsf{A}^{K} = (\mathsf{I} - \mathsf{A})^{-1} \equiv \mathsf{B} = [b_{i,j}]$$

allows to get an analytical formulation of route cost with all alternatives

$$\tau_{i,j} = b_{i,j}^{-1/\epsilon} \tag{5}$$

mapping from path cost $(t_{k,l})$ to commuting costs $(\tau_{i,j})$.

+ we can adjust previous gravity equation with a generalized integral path formulation for route cost

→ but we would prefer endogenous route cost, accounting for i Infrastructure [exogenous quality] ii Congestion [endogenous spillovers]

• Leontief inverse to solve the infinit sum of power matrix (see Bell, 1995)

$$A^{0} = \sum_{K=0}^{\infty} A^{K} - \sum_{K=1}^{\infty} A^{K} = I_{N}$$
$$\Rightarrow \qquad (I_{N} - A) \sum_{K=0}^{\infty} A^{K} = I_{N}$$

$$\sum_{K=0}^{\infty} \mathsf{A}^{K} = (\mathsf{I} - \mathsf{A})^{-1} \equiv \mathsf{B} = [b_{i,j}]$$

allows to get an analytical formulation of route cost with all alternatives

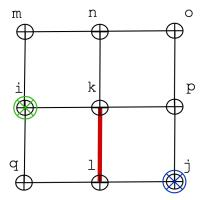
$$\tau_{i,j} = b_{i,j}^{-1/\epsilon} \tag{5}$$

・
 ・
 ・
 ・
 ・
 ・
 ・
 ・
 ・
 ・
 ・
 ・
 ・
 ・
 ・
 ・
 ・
 ・
 ・
 ・
 ・
 ・
 ・
 ・
 ・
 ・
 ・
 ・
 ・
 ・
 ・
 ・
 ・
 ・
 ・
 ・
 ・
 ・
 ・
 ・
 ・
 ・
 ・
 ・
 ・
 ・
 ・
 ・
 ・
 ・
 ・
 ・
 ・
 ・
 ・
 ・
 ・
 ・
 ・
 ・
 ・
 ・
 ・
 ・
 ・
 ・
 ・
 ・
 ・
 ・
 ・
 ・
 ・
 ・
 ・
 ・
 ・
 ・
 ・
 ・
 ・
 ・
 ・
 ・
 ・
 ・
 ・
 ・
 ・
 ・
 ・
 ・
 ・
 ・
 ・
 ・
 ・
 ・
 ・
 ・
 ・
 ・
 ・
 ・
 ・
 ・
 ・
 ・
 ・
 ・
 ・
 ・
 ・
 ・
 ・
 ・
 ・
 ・
 ・
 ・
 ・
 ・
 ・
 ・
 ・
 ・
 ・
 ・
 ・
 ・
 ・
 ・
 ・
 ・
 ・
 ・

mapping from path cost $(t_{k,l})$ to commuting costs $(\tau_{i,j})$.

- + we can adjust previous gravity equation with a generalized integral path formulation for route cost
- $\rightarrow~$ but we would prefer endogenous route cost, accounting for
 - i Infrastructure [exogenous quality]
 - ii Congestion [endogenous spillovers]

Path intensity



◆□▶ ◆□▶ ◆三▶ ◆三▶ ・三 のへぐ

• **Intensity** of path (*k*, *l*) use on the way from i to j, corresponds to the elasticity of commuting cost to the specific cost of path (*k*, *l*):

$$\pi_{i,j}^{k,l} = \frac{\partial \ln(\tau_{i,j})}{\partial \ln(t_{k,l})}$$

It is the probability that the path (k, l) to be used on the way from i to j (see Akamatsu, 1996):

$$\pi_{i,j}^{k,l} = \left(\frac{\tau_{i,j}}{\tau_{i,k} \ t_{k,l} \ \tau_{l,j}}\right)^{\epsilon} \tag{6}$$

out of the way paths are used less, as they are more costly to reach, high $\tau_{i,k}\tau_{l,j}$

• **Traffic** sum of all commuters $L_{i,j}$ on the path (k, l) weighted by intensity

$$\Xi_{k,l} = \sum_{i,j} L_{i,j} \ \pi_{i,j}^{k,l} \tag{7}$$

 $\Xi_{k,l}$: traffic on the paths (k, l) and $L_{i,j}$: commuting flows (origin/destination)

• **Gravity equation for Traffic** (take: $\Xi_{k,l} = (\frac{1}{t_{k,l}})^{\epsilon} \sum_{i,j \cdots}$) $\Pi_k; \Phi_l$ residential and firm commuting market access (the asymmetric multilateral resistance terms) (eq.24 A.A.2020)

$$\Xi_{k,l} = t_{k,l}^{-\epsilon} \Pi_k^{-\epsilon} \Phi_l^{-\epsilon}$$
(8)

• **Intensity** of path (*k*, *l*) use on the way from i to j, corresponds to the elasticity of commuting cost to the specific cost of path (*k*, *l*):

$$\pi_{i,j}^{k,l} = \frac{\partial \ln(\tau_{i,j})}{\partial \ln(t_{k,l})}$$

It is the probability that the path (k, l) to be used on the way from i to j (see Akamatsu, 1996):

$$\pi_{i,j}^{k,l} = \left(\frac{\tau_{i,j}}{\tau_{i,k} \ t_{k,l} \ \tau_{l,j}}\right)^{\epsilon} \tag{6}$$

out of the way paths are used less, as they are more costly to reach, high $\tau_{i,k}\tau_{l,j}$

• **Traffic** sum of all commuters $L_{i,j}$ on the path (k, l) weighted by intensity

$$\Xi_{k,l} = \sum_{i,j} L_{i,j} \ \pi_{i,j}^{k,l} \tag{7}$$

 $\Xi_{k,l}$: traffic on the paths (k,l) and $L_{i,j}$: commuting flows (origin/destination)

• **Gravity equation for Traffic** (take: $\Xi_{k,l} = (\frac{1}{t_{k,l}})^{\epsilon} \sum_{i,j} ...$) $\Pi_k; \Phi_l$ residential and firm commuting market access (the asymmetric multilateral resistance terms) (eq.24 A.A.2020)

$$\Xi_{k,l} = t_{k,l}^{-\epsilon} \Pi_k^{-\epsilon} \Phi_l^{-\epsilon}$$
(8)

・
 ・
 ・
 ・
 ・
 ・
 ・
 ・
 ・
 ・
 ・
 ・
 ・
 ・
 ・
 ・
 ・
 ・
 ・
 ・
 ・
 ・
 ・
 ・
 ・
 ・
 ・
 ・
 ・
 ・
 ・
 ・
 ・
 ・
 ・
 ・
 ・
 ・
 ・
 ・
 ・
 ・
 ・
 ・
 ・
 ・
 ・
 ・
 ・
 ・
 ・
 ・
 ・
 ・
 ・
 ・
 ・
 ・
 ・
 ・
 ・
 ・
 ・
 ・
 ・
 ・
 ・
 ・
 ・
 ・
 ・
 ・
 ・
 ・
 ・
 ・
 ・
 ・
 ・
 ・
 ・
 ・
 ・
 ・
 ・
 ・
 ・
 ・
 ・
 ・
 ・
 ・
 ・
 ・
 ・
 ・
 ・
 ・
 ・
 ・
 ・
 ・
 ・
 ・
 ・
 ・
 ・
 ・
 ・
 ・
 ・
 ・
 ・
 ・
 ・
 ・
 ・
 ・
 ・
 ・
 ・
 ・
 ・
 ・
 ・
 ・
 ・
 ・
 ・
 ・
 ・
 ・
 ・
 ・
 ・
 ・

• **Intensity** of path (*k*, *l*) use on the way from i to j, corresponds to the elasticity of commuting cost to the specific cost of path (*k*, *l*):

$$\pi_{i,j}^{k,l} = \frac{\partial \ln(\tau_{i,j})}{\partial \ln(t_{k,l})}$$

It is the probability that the path (k, l) to be used on the way from i to j (see Akamatsu, 1996):

$$\pi_{i,j}^{k,l} = \left(\frac{\tau_{i,j}}{\tau_{i,k} \ t_{k,l} \ \tau_{l,j}}\right)^{\epsilon} \tag{6}$$

out of the way paths are used less, as they are more costly to reach, high $\tau_{i,k}\tau_{l,j}$

• **Traffic** sum of all commuters $L_{i,j}$ on the path (k, l) weighted by intensity

$$\Xi_{k,l} = \sum_{i,j} L_{i,j} \ \pi_{i,j}^{k,l} \tag{7}$$

 $\Xi_{k,l}$: traffic on the paths (k, l) and $L_{i,j}$: commuting flows (origin/destination)

• **Gravity equation for Traffic** (take: $\Xi_{k,l} = (\frac{1}{t_{k,l}})^{\epsilon} \sum_{i,j} ...$) $\Pi_k; \Phi_l$ residential and firm commuting market access (the asymmetric multilateral resistance terms) (eq.24 A.A.2020)

$$\Xi_{k,l} = t_{k,l}^{-\epsilon} \Pi_k^{-\epsilon} \Phi_l^{-\epsilon} \tag{8}$$

・ロト ・ 目 ・ ・ ヨト ・ ヨ ・ うへつ

• **Intensity** of path (*k*, *l*) use on the way from i to j, corresponds to the elasticity of commuting cost to the specific cost of path (*k*, *l*):

$$\pi_{i,j}^{k,l} = \frac{\partial \ln(\tau_{i,j})}{\partial \ln(t_{k,l})}$$

It is the probability that the path (k, l) to be used on the way from i to j (see Akamatsu, 1996):

$$\pi_{i,j}^{k,l} = \left(\frac{\tau_{i,j}}{\tau_{i,k} \ t_{k,l} \ \tau_{l,j}}\right)^{\epsilon} \tag{6}$$

out of the way paths are used less, as they are more costly to reach, high $\tau_{i,k}\tau_{l,j}$

• **Traffic** sum of all commuters $L_{i,j}$ on the path (k, l) weighted by intensity

$$\Xi_{k,l} = \sum_{i,j} L_{i,j} \ \pi_{i,j}^{k,l} \tag{7}$$

 $\Xi_{k,l}$: traffic on the paths (k, l) and $L_{i,j}$: commuting flows (origin/destination)

• Gravity equation for Traffic (take: $\Xi_{k,l} = (\frac{1}{t_{k,l}})^{\epsilon} \sum_{i,j} ...$)

 Π_k ; Φ_l residential and firm commuting market access (the asymmetric multilateral resistance terms) (eq.24 A.A.2020)

$$\Xi_{k,l} = t_{k,l}^{-\epsilon} \Pi_k^{-\epsilon} \Phi_l^{-\epsilon}$$
(8)

・ロト ・ 目 ・ ・ ヨト ・ ヨ ・ うへつ

From traffic to congestion

Infrastructure and Congestion

- . $\overline{\mathsf{T}} \equiv [\overline{t}_{k,l}]$ is the *infrastructure* matrix (raw quality: road, rail, ...)
- . λ is the strength of traffic congestion

$$t_{k,l} = \overline{t}_{k,l} \left(\Xi_{k,l} \right)^{\lambda}$$

Combined with the traffic gravity equation, that is $\Xi_{k,l} = t_{k,l}^{-\epsilon} \Pi_k^{-\epsilon} \Phi_l^{-\epsilon}$ (eq 8)

$$\begin{cases} t_{k,l} = \overline{t}_{k,l} \left(t_{k,l}^{-\epsilon} \Pi_k^{-\epsilon} \Phi_l^{-\epsilon} \right)^{\lambda} \\ \overline{z}_{k,l} = \left(\overline{t}_{k,l} \left(\overline{z}_{k,l} \right)^{\lambda} \right)^{-\epsilon} \Pi_k^{-\epsilon} \Phi_l^{-\epsilon} \end{cases} \Rightarrow \begin{cases} t_{k,l} = \overline{t}_{k,l}^{\frac{1}{1+\epsilon\lambda}} \Pi_k^{-\frac{\epsilon\lambda}{1+\epsilon\lambda}} \Phi_l^{-\frac{\epsilon\lambda}{1+\epsilon\lambda}} \\ \overline{z}_{k,l} = \overline{t}_{k,l}^{-\frac{\epsilon}{1+\epsilon\lambda}} \Pi_k^{-\frac{\epsilon}{1+\epsilon\lambda}} \Phi_l^{-\frac{\epsilon}{1+\epsilon\lambda}} \end{cases}$$
(9)

• **Road Improvement** (see Duranton and Turner, 2011); improvement $=> \overline{t}_{k,t} \searrow$

$$\frac{\partial \ln \overline{z}_{k,l}}{\partial \ln \overline{t}_{k,l}} = -\frac{\epsilon}{1+\epsilon\lambda} \tag{10}$$

unanswered so far: Π and Φ depend on $\frac{\tau_{i,j}}{\tau_{i,k}\tau_{l,j}}$ thus on $\tau_{i,j}$ that depends on $\overline{t}_{k,l}$. . ?

・

From traffic to congestion

4

Infrastructure and Congestion

- . $\overline{\mathsf{T}} \equiv [\overline{t}_{k,l}]$ is the *infrastructure* matrix (raw quality: road, rail, ...)
- . λ is the strength of traffic congestion

$$t_{k,l} = \overline{t}_{k,l} \left(\Xi_{k,l} \right)^{\lambda}$$

Combined with the traffic gravity equation, that is $\Xi_{k,l} = t_{k,l}^{-\epsilon} \Pi_k^{-\epsilon} \Phi_l^{-\epsilon}$ (eq 8)

$$\begin{cases} t_{k,l} = \overline{t}_{k,l} \left(t_{k,l}^{-\epsilon} \Pi_{k}^{-\epsilon} \Phi_{l}^{-\epsilon} \right)^{\lambda} \\ \Xi_{k,l} = \left(\overline{t}_{k,l} \left(\Xi_{k,l} \right)^{\lambda} \right)^{-\epsilon} \Pi_{k}^{-\epsilon} \Phi_{l}^{-\epsilon} \end{cases} \Rightarrow \begin{cases} t_{k,l} = \overline{t}_{k,l}^{\frac{1+\epsilon\lambda}{1+\epsilon\lambda}} \Pi_{k}^{-\frac{\epsilon\lambda}{1+\epsilon\lambda}} \Phi_{l}^{-\frac{\epsilon\lambda}{1+\epsilon\lambda}} \\ \Xi_{k,l} = \overline{t}_{k,l}^{-\frac{\epsilon\lambda}{1+\epsilon\lambda}} \Pi_{k}^{-\frac{\epsilon\lambda}{1+\epsilon\lambda}} \Phi_{l}^{-\frac{\epsilon\lambda}{1+\epsilon\lambda}} \end{cases} \end{cases}$$
(9)

• **Road Improvement** (see Duranton and Turner, 2011); improvement $=> \overline{t}_{k,t} \searrow$

$$\frac{\partial \ln \Xi_{k,l}}{\partial \ln \bar{t}_{k,l}} = -\frac{\epsilon}{1+\epsilon\lambda} \tag{10}$$

unanswered so far: Π and Φ depend on $\frac{\tau_{i,j}}{\tau_{i,k}\tau_{l,j}}$ thus on $\tau_{i,j}$ that depends on $\overline{t}_{k,l}$.. ?

▲□▶▲□▶▲□▶▲□▶ = のへの

From traffic to congestion

4

Infrastructure and Congestion

- . $\overline{\mathsf{T}} \equiv [\overline{t}_{k,l}]$ is the *infrastructure* matrix (raw quality: road, rail, ...)
- . λ is the strength of traffic *congestion*

$$t_{k,l} = \overline{t}_{k,l} \left(\Xi_{k,l} \right)^{\lambda}$$

Combined with the traffic gravity equation, that is $\Xi_{k,l} = t_{k,l}^{-\epsilon} \Pi_k^{-\epsilon} \Phi_l^{-\epsilon}$ (eq 8)

$$\begin{cases} t_{k,l} = \overline{t}_{k,l} \left(t_{k,l}^{-\epsilon} \Pi_{k}^{-\epsilon} \Phi_{l}^{-\epsilon} \right)^{\lambda} \\ \Xi_{k,l} = \left(\overline{t}_{k,l} \left(\Xi_{k,l} \right)^{\lambda} \right)^{-\epsilon} \Pi_{k}^{-\epsilon} \Phi_{l}^{-\epsilon} \end{cases} \Rightarrow \begin{cases} t_{k,l} = \overline{t}_{k,l}^{\frac{1+\epsilon\lambda}{1+\epsilon\lambda}} \Pi_{k}^{-\frac{\epsilon\lambda}{1+\epsilon\lambda}} \Phi_{l}^{-\frac{\epsilon\lambda}{1+\epsilon\lambda}} \\ \Xi_{k,l} = \overline{t}_{k,l}^{-\frac{\epsilon\lambda}{1+\epsilon\lambda}} \Pi_{k}^{-\frac{\epsilon\lambda}{1+\epsilon\lambda}} \Phi_{l}^{-\frac{\epsilon\lambda}{1+\epsilon\lambda}} \end{cases} \end{cases}$$
(9)

• Road Improvement (see Duranton and Turner, 2011); improvement $=> \overline{t}_{k,t} \searrow$

$$\frac{\partial \ln \Xi_{k,l}}{\partial \ln \bar{t}_{k,l}} = -\frac{\epsilon}{1+\epsilon\lambda} \tag{10}$$

unanswered so far: Π and Φ depend on $\frac{\tau_{i,j}}{\tau_{i,k}\tau_{l,j}}$ thus on $\tau_{i,j}$ that depends on $\overline{t}_{k,l}$..?

・ロト・西ト・ヨト・ヨト しょうくろ

Time break: so far, so good?

▲□▶ ▲□▶ ▲ 三▶ ▲ 三 ● ● ●

Time break: so far, so good?

Location choice + Routing problem

Gravity:
$$\pi_{i,j} = \frac{L_{i,j}}{\overline{L}} = \frac{b_{i,j}(u_i w_j)^{\epsilon}}{\overline{W}}$$

Market access: $\Pi_i = \sum_l b_{i,l} L_l \Phi_l$ and $\Phi_i = \sum_l b_{l,j} L_l \Pi_l$

Routing to Traffic

$$\begin{array}{ll} \text{Intensity:} & \pi_{i,j}^{k,l} = \left(\frac{\tau_{i,j}}{\tau_{i,k} t_{k,l} \tau_{l,j}}\right)^{\epsilon} \\ \text{Traffic:} & \Xi_{k,l} = \sum_{i,j} L_{i,j} \pi_{i,j}^{k,l} \end{array}$$

Infrastructure \overline{t} , and Congestion λ

Endogenous costs:
$$t_{k,l} = \overline{t}_{k,l}^{\frac{1}{1+\epsilon\lambda}} \Pi_k^{-\frac{\epsilon\lambda}{1+\epsilon\lambda}} \Phi_l^{-\frac{\epsilon\lambda}{1+\epsilon\lambda}}$$
Endogenous traffic: $\Xi_{k,l} = \overline{t}_{k,l}^{-\frac{\epsilon}{1+\epsilon\lambda}} \Pi_k^{-\frac{\epsilon}{1+\epsilon\lambda}} \Phi_l^{-\frac{\epsilon}{1+\epsilon\lambda}}$

◆□▶ ◆□▶ ◆三▶ ◆三▶ 三三 のへぐ

 \Rightarrow Spatial equilibrium?

Spatial Equilibrium with Spillovers

 Market Failures agglomeration and dispersion forces, which are the *local productivity v_i* and *residential amenities u_i*, with elasticity to jobs, resp. residential population -1 < α, β < 1

$$v_i = \overline{v}_i L_i^{\alpha}$$
 and $u_i = \overline{u}_i R_i^{\beta}$

• Equilibrium system gravity + market closing conditions with $\chi \equiv \frac{L^{\alpha+\beta}}{W}$ Allen, Arkolakis, 2014; Heiblich et al. 2020

$$(R_i)^{1-\epsilon\beta} = \chi \sum_j \tau_{i,j}^{-\epsilon} \overline{u}_i^{\epsilon} \overline{v}_j^{\epsilon} (L_i)^{\epsilon\alpha}$$
(11)
$$(L_i)^{1-\epsilon\alpha} = \chi \sum_i \tau_{j,i}^{-\epsilon} \overline{u}_j^{\epsilon} \overline{v}_i^{\epsilon} (R_i)^{\epsilon\beta}$$
(12)

=> link with traffic congestion

$$\tau_{i,j} = b_{i,j}^{-\frac{1}{\epsilon}} = f(t,\epsilon) = f(t(\overline{t},\Pi,\Phi),\epsilon) = f(t(\overline{t},L,R),\epsilon)$$

Spatial Equilibrium with Spillovers

 Market Failures agglomeration and dispersion forces, which are the *local productivity v_i* and *residential amenities u_i*, with elasticity to jobs, resp. residential population -1 < α, β < 1

$$v_i = \overline{v}_i L_i^{\alpha}$$
 and $u_i = \overline{u}_i R_i^{\beta}$

• Equilibrium system gravity + market closing conditions with $\chi \equiv \frac{L^{\alpha+\beta}}{W}$ Allen, Arkolakis, 2014; Heiblich et al. 2020

$$(R_i)^{1-\epsilon\beta} = \chi \sum_j \tau_{i,j}^{-\epsilon} \overline{u}_i^{\epsilon} \overline{v}_j^{\epsilon} (L_i)^{\epsilon\alpha}$$
(11)

$$(L_i)^{1-\epsilon\alpha} = \chi \sum_j \tau_{j,i}^{-\epsilon} \overline{u}_j^{\epsilon} \overline{v}_i^{\epsilon} (R_i)^{\epsilon\beta}$$
(12)

=> link with traffic congestion

$$\tau_{i,j} = b_{i,j}^{-\frac{1}{\epsilon}} = f(t,\epsilon) = f(t(\overline{t}, \Pi, \Phi), \epsilon) = f(t(\overline{t}, L, R), \epsilon)$$

・
 ・
 ・
 ・
 ・
 ・
 ・
 ・
 ・
 ・
 ・
 ・
 ・
 ・
 ・
 ・
 ・
 ・
 ・
 ・
 ・
 ・
 ・
 ・
 ・
 ・
 ・
 ・
 ・
 ・
 ・
 ・
 ・
 ・
 ・
 ・
 ・
 ・
 ・
 ・
 ・
 ・
 ・
 ・
 ・
 ・
 ・
 ・
 ・
 ・
 ・
 ・
 ・
 ・
 ・
 ・
 ・
 ・
 ・
 ・
 ・
 ・
 ・
 ・
 ・
 ・
 ・
 ・
 ・
 ・
 ・
 ・
 ・
 ・
 ・
 ・
 ・
 ・
 ・
 ・
 ・
 ・
 ・
 ・
 ・
 ・
 ・
 ・
 ・
 ・
 ・
 ・
 ・
 ・
 ・
 ・
 ・
 ・
 ・
 ・
 ・
 ・
 ・
 ・
 ・
 ・
 ・
 ・
 ・
 ・
 ・
 ・
 ・
 ・
 ・
 ・
 ・
 ・
 ・
 ・
 ・
 ・
 ・
 ・
 ・
 ・
 ・
 ・
 ・
 ・
 ・
 ・
 ・
 ・
 ・
 ・

Spatial Equilibrium with Spillovers

 Market Failures agglomeration and dispersion forces, which are the *local productivity v_i* and *residential amenities u_i*, with elasticity to jobs, resp. residential population -1 < α, β < 1

$$v_i = \overline{v}_i L_i^{\alpha}$$
 and $u_i = \overline{u}_i R_i^{\beta}$

• Equilibrium system gravity + market closing conditions with $\chi \equiv \frac{L^{\alpha+\beta}}{W}$ Allen, Arkolakis, 2014; Heiblich et al. 2020

$$(R_i)^{1-\epsilon\beta} = \chi \sum_j \tau_{i,j}^{-\epsilon} \overline{u}_i^{\epsilon} \overline{v}_j^{\epsilon} (L_i)^{\epsilon\alpha}$$
(11)

$$(L_i)^{1-\epsilon\alpha} = \chi \sum_j \tau_{j,i}^{-\epsilon} \overline{u}_j^{\epsilon} \overline{v}_i^{\epsilon} (R_i)^{\epsilon\beta}$$
(12)

=> link with traffic congestion

$$\tau_{i,j} = b_{i,j}^{-\frac{1}{\epsilon}} = f(t,\epsilon) = f(t(\overline{t},\Pi,\Phi),\epsilon) = f(t(\overline{t},L,R),\epsilon)$$

Spatial Equilibrium with Congestion

• Spatial distribution of economic activity

$$\begin{split} (R_i)^{1-\epsilon\beta}(L_i)^{\frac{\epsilon\lambda(1-\alpha\epsilon)}{1+\epsilon\lambda}} &= \\ &\chi \overline{v}_i^\epsilon \overline{u}_i^\epsilon(L_i)^{\frac{\epsilon(\alpha+\lambda)}{1+\epsilon\lambda}} + \chi^{\frac{\epsilon\lambda}{1+\epsilon\lambda}} \sum_j (\overline{L}^\lambda \overline{t}_{i,j})^{-\frac{\epsilon}{1+\epsilon\lambda}} \overline{u}_i^\epsilon \overline{v}_i^{\frac{\epsilon\lambda}{1+\epsilon\lambda}} \overline{u}_j^{\frac{1-\epsilon\beta}{1+\epsilon\lambda}} (R_j)^{\frac{1-\epsilon\beta}{1+\epsilon\lambda}} ;\\ (L_i)^{1-\epsilon\alpha}(R_i)^{\frac{\epsilon\lambda(1-\beta\epsilon)}{1+\epsilon\lambda}} &= \\ &\chi \overline{u}_i^\epsilon \overline{v}_i^\epsilon(R_i)^{\frac{\epsilon(\beta+\lambda)}{1+\epsilon\lambda}} + \chi^{\frac{\epsilon\lambda}{1+\epsilon\lambda}} \sum_j (\overline{L}^\lambda \overline{t}_{j,i})^{-\frac{\epsilon}{1+\epsilon\lambda}} \overline{v}_i^\epsilon \overline{u}_i^{\frac{\epsilon\lambda}{1+\epsilon\lambda}} \overline{v}_j^{\frac{\epsilon}{1+\epsilon\lambda}} (L_j)^{\frac{1-\epsilon\alpha}{1+\epsilon\lambda}} \end{split}$$

- Existence and Uniqueness
 - More parameters, but same number of endogenous variables .. and equations (2N) .. but **no more linear!**
 - $\overline{\mathsf{T}}$ strongly connected and $\overline{\nu}_i, \overline{u}_i, R_i, L_l > 0 \Rightarrow existence$
 - in addition, if $lpha < rac{1}{2}(rac{1}{\epsilon} \lambda)$ and $eta < rac{1}{2}(rac{1}{\epsilon} \lambda) \Rightarrow$ uniqueness
- Solution?
 - Solve for the *fixed point* (Matlab: iterate on fmincom)
 - Counterfactual analysis with exact-hat algebra (Deckle et al. 2008)
 - Remark: scale dependence: congestion depend on absolute flow

Spatial Equilibrium with Congestion

• Spatial distribution of economic activity

$$\begin{split} (R_i)^{1-\epsilon\beta}(L_i)^{\frac{\epsilon\lambda(1-\alpha\epsilon)}{1+\epsilon\lambda}} &= \\ \chi \overline{v}_i^{\epsilon} \overline{u}_i^{\epsilon}(L_i)^{\frac{\epsilon(\alpha+\lambda)}{1+\epsilon\lambda}} + \chi^{\frac{\epsilon\lambda}{1+\epsilon\lambda}} \sum_j (\overline{L}^{\lambda} \overline{t}_{i,j})^{-\frac{\epsilon}{1+\epsilon\lambda}} \overline{u}_i^{\epsilon} \overline{v}_i^{\frac{\epsilon\lambda}{1+\epsilon\lambda}} \overline{u}_j^{\frac{\epsilon}{1+\epsilon\lambda}} (R_j)^{\frac{1-\epsilon\beta}{1+\epsilon\lambda}} ; \\ (L_i)^{1-\epsilon\alpha} (R_i)^{\frac{\epsilon\lambda(1-\beta\epsilon)}{1+\epsilon\lambda}} &= \\ \chi \overline{u}_i^{\epsilon} \overline{v}_i^{\epsilon} (R_i)^{\frac{\epsilon(\beta+\lambda)}{1+\epsilon\lambda}} + \chi^{\frac{\epsilon\lambda}{1+\epsilon\lambda}} \sum_j (\overline{L}^{\lambda} \overline{t}_{j,i})^{-\frac{\epsilon}{1+\epsilon\lambda}} \overline{v}_i^{\epsilon} \overline{u}_i^{\frac{\epsilon\lambda}{1+\epsilon\lambda}} \overline{v}_j^{\frac{\epsilon}{1+\epsilon\lambda}} (L_j)^{\frac{1-\epsilon\alpha}{1+\epsilon\lambda}} \end{split}$$

• Existence and Uniqueness

- More parameters, but same number of endogenous variables .. and equations (2N) .. but **no more linear!**
- $\overline{\mathsf{T}}$ strongly connected and $\overline{v}_i, \overline{u}_i, R_i, L_I > 0 \Rightarrow existence$
- in addition, if $\alpha < \frac{1}{2}(\frac{1}{\epsilon} \lambda)$ and $\beta < \frac{1}{2}(\frac{1}{\epsilon} \lambda) \Rightarrow$ uniqueness
- Solution?
 - Solve for the *fixed point* (Matlab: iterate on fmincom)
 - Counterfactual analysis with exact-hat algebra (Deckle et al. 2008)
 - Remark: scale dependence: congestion depend on absolute flow

・
 ・
 ・
 ・
 ・
 ・
 ・
 ・
 ・
 ・
 ・
 ・
 ・
 ・
 ・
 ・
 ・
 ・
 ・
 ・
 ・
 ・
 ・
 ・
 ・
 ・
 ・
 ・
 ・
 ・
 ・
 ・
 ・
 ・
 ・
 ・
 ・
 ・
 ・
 ・
 ・
 ・
 ・
 ・
 ・
 ・
 ・
 ・
 ・
 ・
 ・
 ・
 ・
 ・
 ・
 ・
 ・
 ・
 ・
 ・
 ・
 ・
 ・
 ・
 ・
 ・
 ・
 ・
 ・
 ・
 ・
 ・
 ・
 ・
 ・
 ・
 ・
 ・
 ・
 ・
 ・
 ・
 ・
 ・
 ・
 ・
 ・
 ・
 ・
 ・
 ・
 ・
 ・
 ・
 ・
 ・
 ・
 ・
 ・
 ・
 ・
 ・
 ・
 ・
 ・
 ・
 ・
 ・
 ・
 ・
 ・
 ・
 ・
 ・
 ・
 ・
 ・
 ・
 ・
 ・
 ・
 ・
 ・
 ・
 ・
 ・
 ・
 ・
 ・
 ・
 ・
 ・
 ・
 ・
 ・
 ・

Spatial Equilibrium with Congestion

• Spatial distribution of economic activity

$$\begin{split} (R_i)^{1-\epsilon\beta}(L_i)^{\frac{\epsilon\lambda(1-\alpha\epsilon)}{1+\epsilon\lambda}} &= \\ \chi \overline{v}_i^{\epsilon} \overline{u}_i^{\epsilon}(L_i)^{\frac{\epsilon(\alpha+\lambda)}{1+\epsilon\lambda}} + \chi^{\frac{\epsilon\lambda}{1+\epsilon\lambda}} \sum_j (\overline{L}^{\lambda} \overline{t}_{i,j})^{-\frac{\epsilon}{1+\epsilon\lambda}} \overline{u}_i^{\epsilon} \overline{v}_i^{\frac{\epsilon\lambda}{1+\epsilon\lambda}} \overline{u}_j^{\frac{\epsilon}{1+\epsilon\lambda}} (R_j)^{\frac{1-\epsilon\beta}{1+\epsilon\lambda}} ; \\ (L_i)^{1-\epsilon\alpha} (R_i)^{\frac{\epsilon\lambda(1-\beta\epsilon)}{1+\epsilon\lambda}} &= \\ \chi \overline{u}_i^{\epsilon} \overline{v}_i^{\epsilon} (R_i)^{\frac{\epsilon(\beta+\lambda)}{1+\epsilon\lambda}} + \chi^{\frac{\epsilon\lambda}{1+\epsilon\lambda}} \sum_j (\overline{L}^{\lambda} \overline{t}_{j,i})^{-\frac{\epsilon}{1+\epsilon\lambda}} \overline{v}_i^{\epsilon} \overline{u}_i^{\frac{\epsilon\lambda}{1+\epsilon\lambda}} \overline{v}_j^{\frac{\epsilon}{1+\epsilon\lambda}} (L_j)^{\frac{1-\epsilon\alpha}{1+\epsilon\lambda}} \end{split}$$

• Existence and Uniqueness

- More parameters, but same number of endogenous variables .. and equations (2N) .. but **no more linear!**
- $\overline{\mathsf{T}}$ strongly connected and $\overline{v}_i, \overline{u}_i, R_i, L_I > 0 \Rightarrow existence$
- in addition, if $\alpha < \frac{1}{2}(\frac{1}{\epsilon} \lambda)$ and $\beta < \frac{1}{2}(\frac{1}{\epsilon} \lambda) \Rightarrow$ uniqueness

Solution?

- Solve for the *fixed point* (Matlab: iterate on fmincom)
- Counterfactual analysis with exact-hat algebra (Deckle et al. 2008)
- Remark: scale dependence: congestion depend on absolute flow

• Estimate congestion $t_{k,l} = \overline{t}_{k,l} (\Xi_{k,l})^{\lambda}$ and $\ln(t_{k,l}) = \delta_0 \ln(time_{k,l})$

$$\ln(t_{k,l}) = \overbrace{\delta_0 \ln(dist_{k,l}) - \delta_0 \delta_1 \ln(lanes_{k,l}) + \delta_0 \delta_{k,l}}^{\equiv \ln(\bar{t}_{k,l})} + \underbrace{\delta_0 \delta_1}_{\equiv \lambda} \ln(\Xi_{k,l})$$

• Parameters:

Preferences: $\hat{\epsilon} = 6.83$; Productivity spillovers: $\hat{\alpha} = 0.12$; Residential spillovers $\hat{\beta} = -0.1$; Congestion (IV): $\hat{\lambda} = 0.071$

• Benefit for every additional lane on path (k, l)

$$\frac{\partial \ln(W)}{\partial \ln(lanes_{k,l})} = \delta_0 \delta_1 \frac{\partial \ln(W)}{\partial \ln(\overline{t}_{k,l})}$$

• Estimate congestion $t_{k,l} = \overline{t}_{k,l} (\Xi_{k,l})^{\lambda}$ and $\ln(t_{k,l}) = \delta_0 \ln(time_{k,l})$

$$\ln(t_{k,l}) = \overbrace{\delta_0 \ln(dist_{k,l}) - \delta_0 \delta_1 \ln(lanes_{k,l}) + \delta_0 \delta_{k,l}}^{\equiv \ln(\overline{t}_{k,l})} + \underbrace{\delta_0 \delta_1}_{\equiv \lambda} \ln(\Xi_{k,l})$$

• Parameters:

Preferences: $\hat{\epsilon} = 6.83$; Productivity spillovers: $\hat{\alpha} = 0.12$; Residential spillovers $\hat{\beta} = -0.1$; Congestion (IV): $\hat{\lambda} = 0.071$

• Benefit for every additional lane on path (k, l)

$$\frac{\partial \ln(W)}{\partial \ln(lanes_{k,l})} = \delta_0 \delta_1 \frac{\partial \ln(W)}{\partial \ln(\overline{t}_{k,l})}$$

• Estimate congestion $t_{k,l} = \overline{t}_{k,l} (\Xi_{k,l})^{\lambda}$ and $\ln(t_{k,l}) = \delta_0 \ln(time_{k,l})$

$$\ln(t_{k,l}) = \overbrace{\delta_0 \ln(dist_{k,l}) - \delta_0 \delta_1 \ln(lanes_{k,l}) + \delta_0 \delta_{k,l}}^{\equiv \ln(\overline{t}_{k,l})} + \underbrace{\delta_0 \delta_1}_{\equiv \lambda} \ln(\Xi_{k,l})$$

Parameters:

Preferences: $\hat{\epsilon} = 6.83$; Productivity spillovers: $\hat{\alpha} = 0.12$; Residential spillovers $\hat{\beta} = -0.1$; Congestion (IV): $\hat{\lambda} = 0.071$

• Benefit for every additional lane on path (k, l)

$$\frac{\partial \ln(W)}{\partial \ln(lanes_{k,l})} = \delta_0 \delta_1 \frac{\partial \ln(W)}{\partial \ln(\overline{t}_{k,l})}$$

▲□▶ ▲□▶ ▲□▶ ▲□▶ ■ ●の00

• Estimate congestion $t_{k,l} = \overline{t}_{k,l} (\Xi_{k,l})^{\lambda}$ and $\ln(t_{k,l}) = \delta_0 \ln(time_{k,l})$

$$\ln(t_{k,l}) = \overbrace{\delta_0 \ln(dist_{k,l}) - \delta_0 \delta_1 \ln(lanes_{k,l}) + \delta_0 \delta_{k,l}}^{\equiv \ln(\overline{t}_{k,l})} + \underbrace{\delta_0 \delta_1}_{\equiv \lambda} \ln(\Xi_{k,l})$$

Parameters:

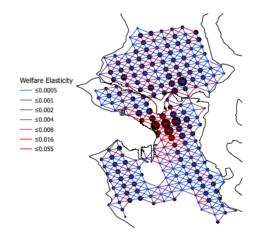
Preferences: $\hat{\epsilon} = 6.83$; Productivity spillovers: $\hat{\alpha} = 0.12$; Residential spillovers $\hat{\beta} = -0.1$; Congestion (IV): $\hat{\lambda} = 0.071$

• Benefit for every additional lane on path (k, l)

$$\frac{\partial \ln(W)}{\partial \ln(lanes_{k,l})} = \delta_0 \delta_1 \frac{\partial \ln(W)}{\partial \ln(\overline{t}_{k,l})}$$

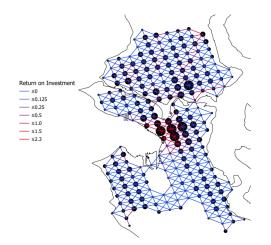
・
 ・
 ・
 ・
 ・
 ・
 ・
 ・
 ・
 ・
 ・
 ・
 ・
 ・
 ・
 ・
 ・
 ・
 ・
 ・
 ・
 ・
 ・
 ・
 ・
 ・
 ・
 ・
 ・
 ・
 ・
 ・
 ・
 ・
 ・
 ・
 ・
 ・
 ・
 ・
 ・
 ・
 ・
 ・
 ・
 ・
 ・
 ・
 ・
 ・
 ・
 ・
 ・
 ・
 ・
 ・
 ・
 ・
 ・
 ・
 ・
 ・
 ・
 ・
 ・
 ・
 ・
 ・
 ・
 ・
 ・
 ・
 ・
 ・
 ・
 ・
 ・
 ・
 ・
 ・
 ・
 ・
 ・
 ・
 ・
 ・
 ・
 ・
 ・
 ・
 ・
 ・
 ・
 ・
 ・
 ・
 ・
 ・
 ・
 ・
 ・
 ・
 ・
 ・
 ・
 ・
 ・
 ・
 ・
 ・
 ・
 ・
 ・
 ・
 ・
 ・
 ・
 ・
 ・
 ・
 ・
 ・
 ・
 ・
 ・
 ・
 ・
 ・
 ・
 ・
 ・
 ・
 ・
 ・
 ・
 ・

Welfare elasticity: example Seattle



Welfare elasticity to a 1% reduction in transportation costs. (i) Reduction in transportation costs on all links are welfare improving. (ii) The largest welfare elasticities are greatest in the center of the city (downtown). (iii) Welfare elasticities are also higher for the various choke-points in the road network (oftentimes corresponding to bridges).

Return of Investment: example Seattle



Return of investment for a 1% decrease of transportation cost. Improving the average link in Seattle yields an annual return of 16.8% for the residents of the city. There is substantial heterogeneity, with the highest returns are concentrated in the center of the city or between downtown Seattle and another part of the city. Nearly half (331 of 692) links in the Seattle road network would generate negative returns of investment.

・ロト ・ 国 ト ・ ヨ ト ・ ヨ ト